PROFESSIONAL® SERIES











FEATURES & BENEFITS

- Revel in creative freedom with Professional® Series custom inserts that can blend in with cabinetry or make a bold statement
- ★- Equipped with the Thermador Connected Experience by Home Connect™
 - Powerfully Quiet® system accepts integral, inline, and remote blowers
 - Beautiful illumination with multi-level, vivid LED lights
 - Features automatic mode, delay shut-off, and check filter light

ACCESSORIES (OPTIONAL)

25 ft. Blower Connector Cable - EXTNCB25W

For use with the following inline and remote blowers: VTR1030W, VTR1330W, VTI1010W

Roofplates

RFPLT1000P - For use with 1000 CFM remote blower VTR1030W and 1300 CFM blower VTR1330W

VCIN Trim Notes

NOTE: VCIN_GWS series custom insert models include hood trim pieces to complete the installation.

Remote Control Panel

REMCPW - Ability to vertically install on cabinetry or wall to control hood in a convenient location



GENERAL PROPERTIES

Features

Multi-Level LED Lights with Fading Transitions, Automatic Mode, Check Filter Reminder Light, Delay Shut-Off

Operating Mode Maximum CFM Blower Sold Separately Number of Speed Settings 4-Stage Number of Lights 4 Bulb Type LED Light Lumens 100 – 150 Light Color (°K) 3500 – 4000 Total Power of the Lamps (W) Damper Included Ployer Sold Separately 4-Stage 4 4 4 4 4 5 6 7 8 8 8 8 9 9 9 100 100 100 10
Number of Speed Settings 4-Stage Number of Lights 4 Bulb Type LED Light Lumens 100 – 150 Light Color (°K) 3500 – 4000 Total Power of the Lamps (W) 4.8 W
Number of Lights 4 Bulb Type LED Light Lumens 100 – 150 Light Color (°K) 3500 – 4000 Total Power of the Lamps (W) 4.8 W
Bulb Type LED Light Lumens 100 – 150 Light Color (°K) 3500 – 4000 Total Power of the Lamps (W) 4.8 W
Light Lumens 100 – 150 Light Color (°K) 3500 – 4000 Total Power of the Lamps (W) 4.8 W
Light Color (°K) 3500 – 4000 Total Power of the Lamps (W) 4.8 W
Total Power of the Lamps (W) 4.8 W
Damper Included Yes
Grease Filter Material Washable Stainless Steel
Grease Filter Type Stainless-Steel Commercial Style Baffle Filter
Home Connect™ (Wi-Fi Enabled) Yes
TECHNICAL DETAILS
Watts (W) See Chart on Page 3
Current (A) See Chart on Page 3
Volts (V) 120 V
Frequency (Hz) 60 Hz
Plug Type Fixed Connection
Power Cord / Conduit Length (in) Direct Wire at Junction Box
DIMENSIONS & WEIGHT
Overall Appliance Dimensions (Width of Canopy Included) (HxWxD) (in) 12 7/8" x 56 1/4" x 20 5/8"
Minimum Distance Above Gas / Electric 30" Electric / 30" Gas Cooking Surface
Diameter of Air Duct (in.) Top 10"
Net Weight (lbs) 81 lbs

ACCESSORIES (REQUIRED)

Blower (Sold Separately)

Diewer (Seria Separately)									
BLOWER OPTIONS									
Remote Blowers (Mounted to Roof or External Wall)	VTR1030W - 1000 CFM								
	VTR1330W - 1300 CFM								
Inline Blowers (Mounted Between Kitchen and External Wall)	VTI1010W - 1000 CFM								
Integrated Blower (Mounted in Hood)	VTN1090R - 1000 CFM								
WARRANTY									
Limited Warranty Parts and Labor	2 Year								

Page 1 of 5 10 / 21

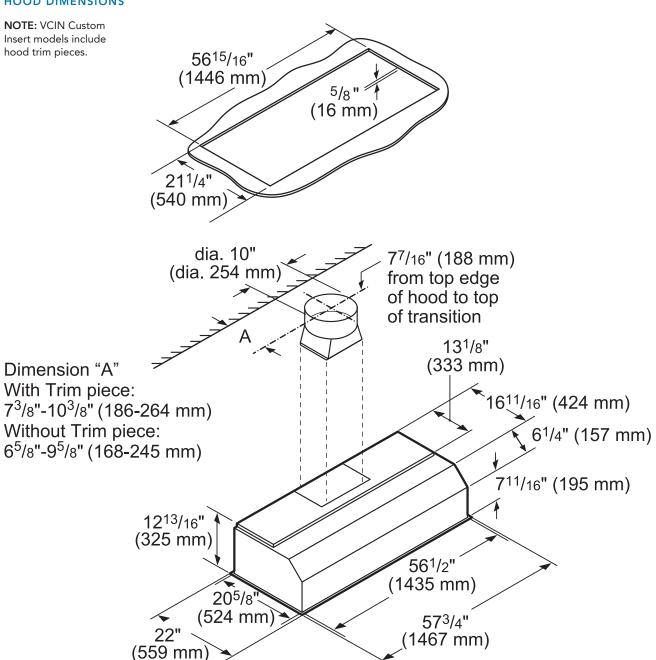
PROFESSIONAL® SERIES



HOOD DIMENSIONS

NOTE: VCIN Custom Insert models include hood trim pieces.

Dimension "A"



Page 2 of 5 10 / 21

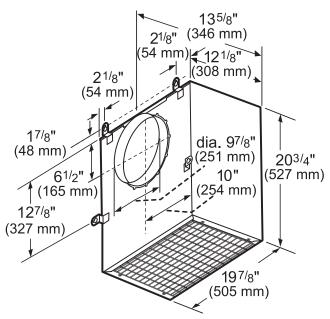




			ELECTRIC LOAD						
MODEL	DESCRIPTION		VTN630W	VTN1090R	VTI610W	VTI1010W	VTR630W	VTR1030W	VTR1330W
VCIN60GWS	60" Custom Insert	Amps	4.6	8.0	6.5	8.4	6.5	8.4	11.9
		Watts	552	960	780	1,008	780	1,008	1,428

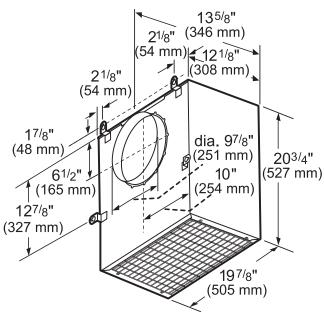
REMOTE BLOWERS (MOUNTED TO ROOF OR EXTERNAL WALL)

VTR1030W-1000 CFM



measurements in inches and mm

VTR1330W-1300 CFM



measurements in inches and mm

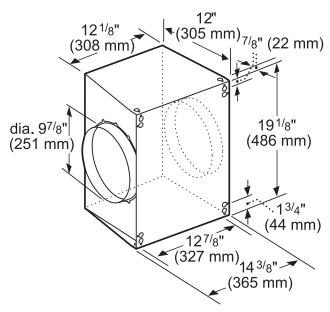
Page 3 of 5





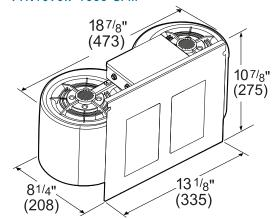
INLINE BLOWERS (MOUNTED BETWEEN KITCHEN AND EXTERNAL WALL)

VTI1010W-1000 CFM



measurements in inches and mm

VTN1090R-1000 CFM



measurements in inches and mm

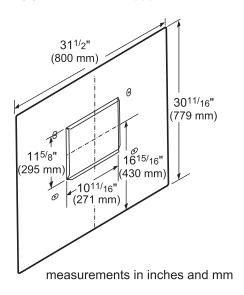
Page 4 of 5 10 / 21

PROFESSIONAL® SERIES



REMOTE BLOWER ACCESSORIES

ROOFPLATE-RFPLT1000P



EXTNCB25W

For use with the following Inline and Remote Blowers: VTR1030W, VTR1330W, VTI1010W

OPTIONAL ACCESSORIES

REMOTE CONTROL PANEL REMCPW



Convenience at your fingertips: The remote control accessory offers the freedom to extend your hood controls to a more reachable spot

13⁵/₈" (346) 2⁵/₆" (65) (A)

14%'

(365)

measurements in inches (mm)

1¾" (44)

(64)

A: DBus Cable length: 30 feet (9180 mm)

These warranties give you specific legal rights and you may have other rights that vary from state to state. Limited warranty from date of purchase. For complete warranty details, refer to your Use & Care manual, or ask your dealer.

Specifications are for planning purposes only. Refer to installation instructions and consult your countertop supplier prior to making counter opening. Consult with a heating and ventilation engineer for your specific ventilation requirements. For the most detailed information, refer to installation instructions accompanying product or write to Thermador indicating the model number. Specifications are correct at time of printing. Thermador reserves the right to change product specifications or design without notice. Some models are certified for use in Canada. Thermador is not responsible for products that are transported from the U.S. for use in Canada.

 $1\,800\,735\,4328 \mid USA\,THERMADOR.COM\mid CANADA\,THERMADOR.CA\mid @2021\,BSH\,HOME\,APPLIANCES\,CORPORATION.\,ALL\,RIGHTS\,RESERVED.$

Page 5 of 5